
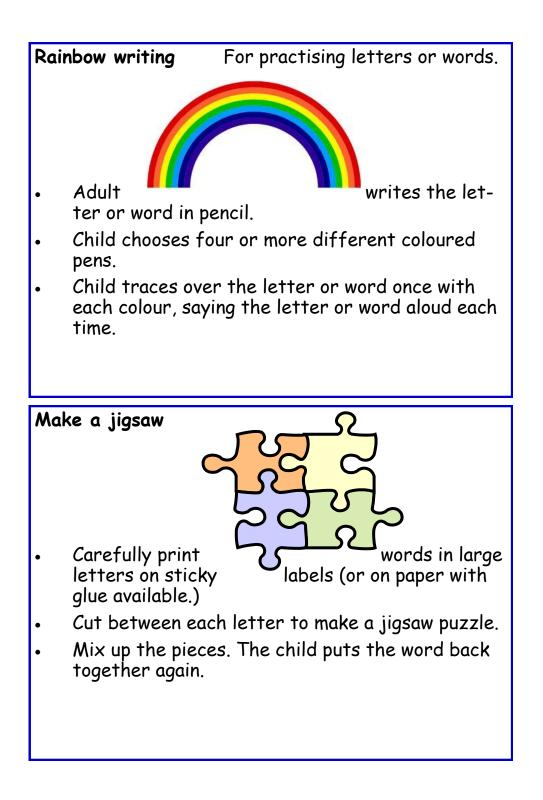
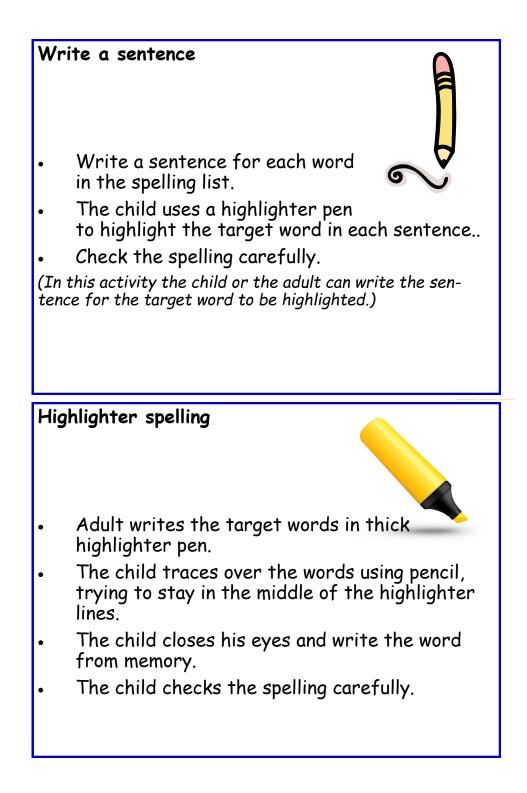

## Fun with Spelling and Writing

## Suggestions for Parents/Carers









- 'magic pens' (available from WH Smith, stationers etc.) The child traces over the word with the 'white'
- The child traces over the word with the 'white' pen and it magically changes colour.

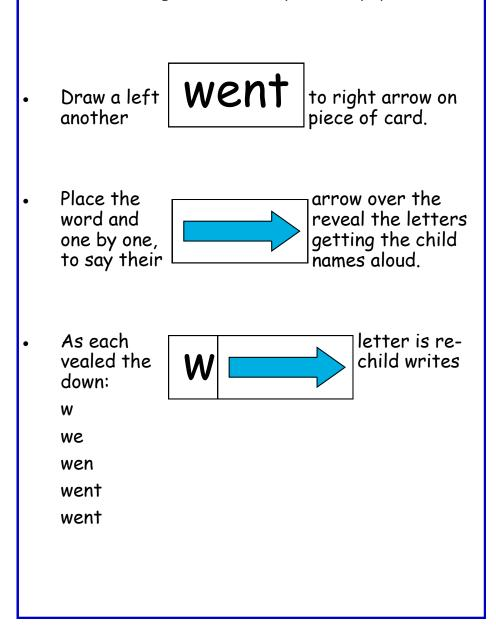
## Make a wordsearch

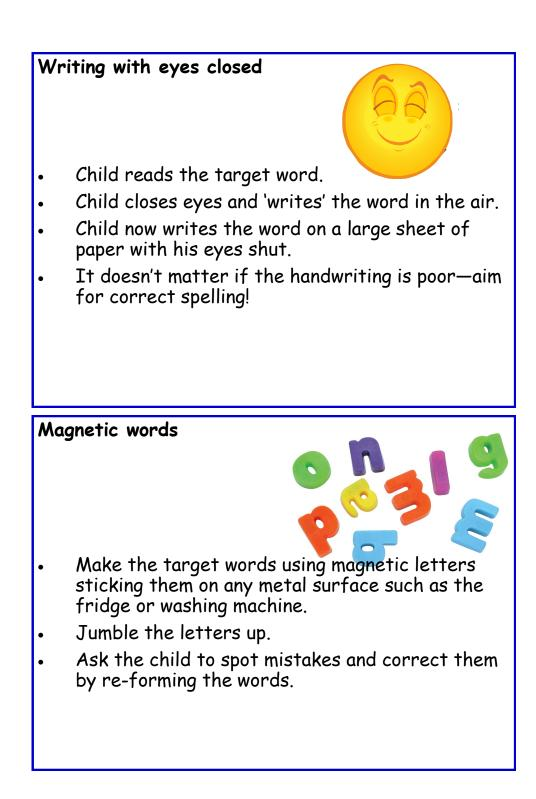
- Draw a box ten squares along and ten squares down on squared paper.
- Make a wordsearch using all of the week's target words. (The adult can make the wordsearch for the child, or the child can make one for the adult.)
- The words can be written in any consecutive squares left-to-right, top-to-bottom or diagonally . The remaining squares are filled with any random letters to 'disguise' the target words.
- Find the words in the grid and highlight them.

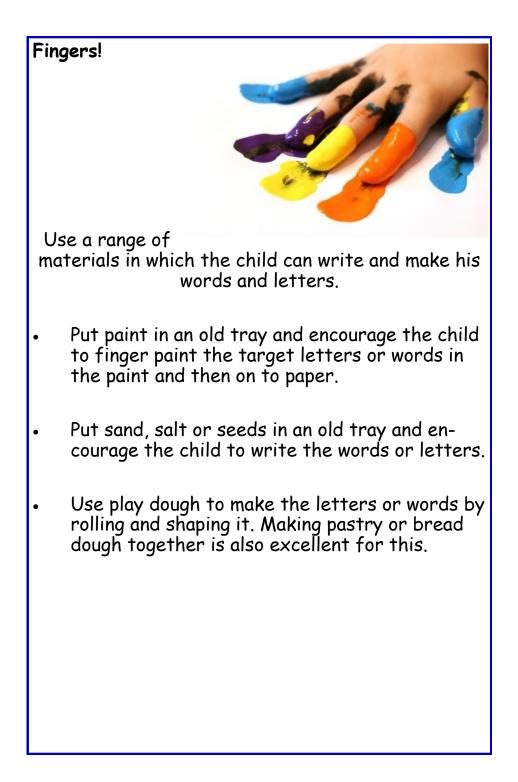
## Letter-By-Letter

This is designed to help children sequence letters in a word from left to right.









First	100 H	igh Fred	quency	Words
the	that	not	look	put
and	with	then	don't	could
a	all	were	come	house
to	we	go	will	old
said	can	little	into	<b>t</b> oo
in	are	as	back	by
he	up	no	from	day
I	had	mum	children	made
of	my	one	him	time
it	her	them	Mr	I'm
was	what	do	get	if
you	there	me	just	help
they	out	down	now	Mrs
on	this	dad	came	called
she	have	big	oh	here
is	went	when	about	off
for	be	it's	got	asked
at	like	see	their	saw
his	some	looked	people	make
but	50	very	your	an